Appendix D2

Geotechnical investigations:

RMS Factual Geotechnical Investigation Report

APPENDIX B

CONE PENETRATION TEST RESULTS

- Insitu Geotech Services (IGS)
- Network Geotechnics

RMS

Berry Bypass

CPT403a

Berry, NSW Sleeve Friction (kPa) 150 1500 50 500 100 1000 200 2000 0 ς Depth (m) 5 2 10 40 5 10 Friction Ratio (%) 8 10 20 30 0 Uncorrected Cone Resistance - qc (MPa) 50 150 100 250 200 Job Number : G12-03-05 Test Date : 23/03/2012 DGPS Position : 56 H 0289103, 6148339 Tested By : Michael O'Rourke Test Class : IGS-1 Checked By : Gavin Chase Pore Pressure (kPa) GS DGPS Format : WGS Insitu Geotech Cone Number : C10CFIIP.f63 Predrill Depth : 0.00m Services Dissipation Tests @ : 6.68m Terminated Due To : Required Depth Reached Pty Ltd

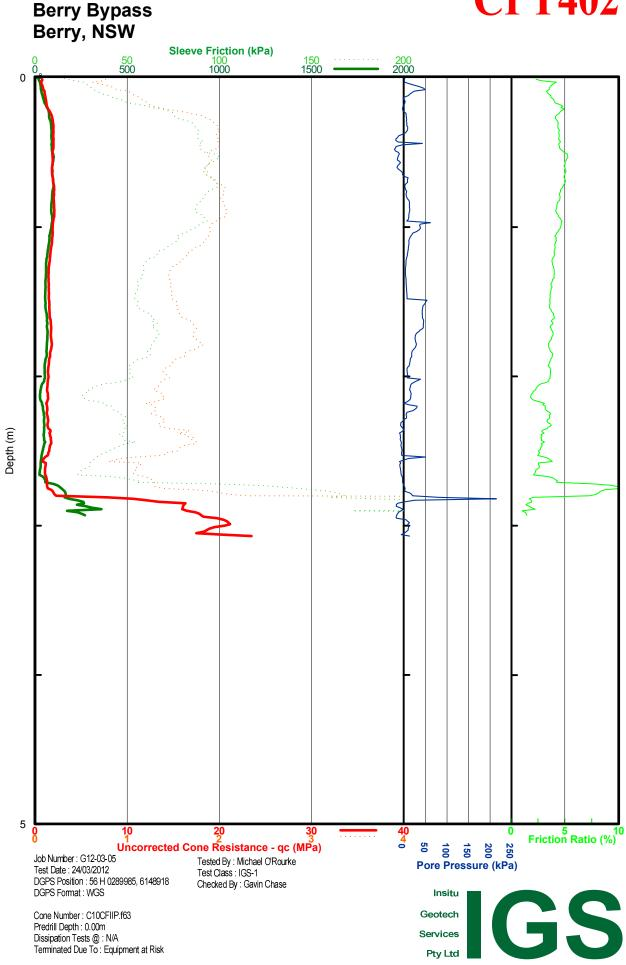
RMS **CPT403 Berry Bypass** Berry, NSW **Sleeve Friction (kPa)** 150 1500 50 500 100 1000 200 2000 000 0 5 10 40 5 10 Friction Ratio (%) 00 10 20 30 0 Uncorrected Cone Resistance - qc (MPa) 50 150 100 250 200 Job Number : G12-03-05 Test Date : 23/03/2012 DGPS Position : 56 H 0289102, 6148341 Tested By : Michael O'Rourke Test Class : IGS-1 Checked By : Gavin Chase Pore Pressure (kPa)

Test Date : 23/03/2012 DGPS Position : 56 H 0289102, 6148341 DGPS Format : WGS Cone Number : C10CFIIP.f63

Depth (m)

Predrill Depth : 0.00m Dissipation Tests @ : N/A Terminated Due To : Equipment at Risk Insitu Geotech Services Pty Ltd

RMS




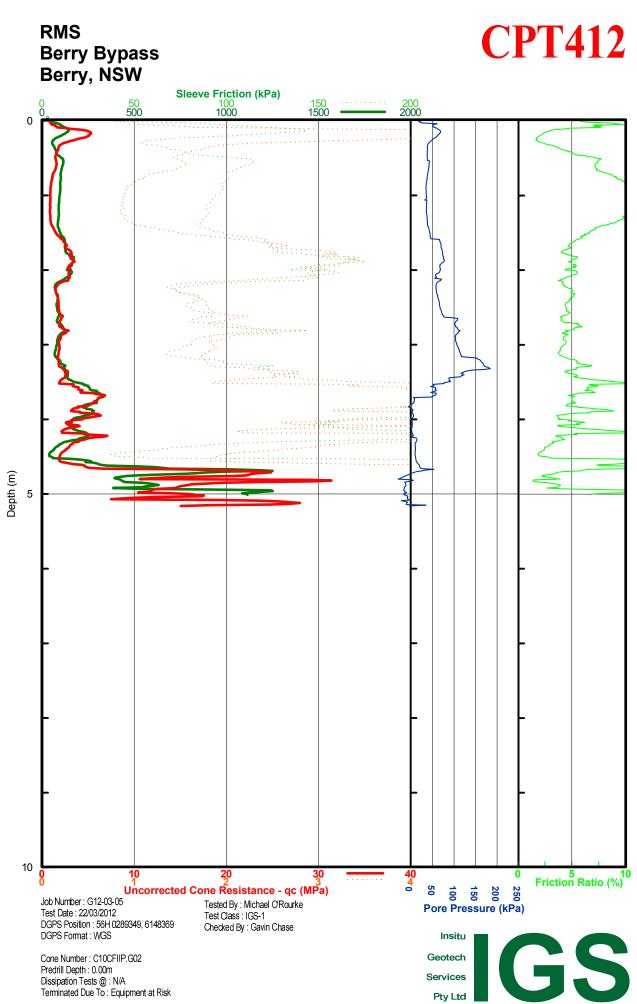
RMS **CPT401 Berry Bypass** Berry, NSW **Sleeve Friction (kPa)** 50 500 100 1000 150 1500 200 2000 0 Depth (m) 5 40 5 10 Friction Ratio (%) 8 10 20 30 0 Uncorrected Cone Resistance - qc (MPa) 50 150 250 100 200 Job Number : G12-03-05 Test Date : 22/03/2012 DGPS Position : 56H 0290139, 6149574 Tested By : Michael O'Rourke Test Class : IGS-1 Checked By : Gavin Chase Pore Pressure (kPa) GS DGPS Format : WGS Insitu Geotech Cone Number : C10CFIIP.G02 Predrill Depth : 0.00m Services Dissipation Tests @ : N/A Terminated Due To : Equipment at Risk

Pty Ltd

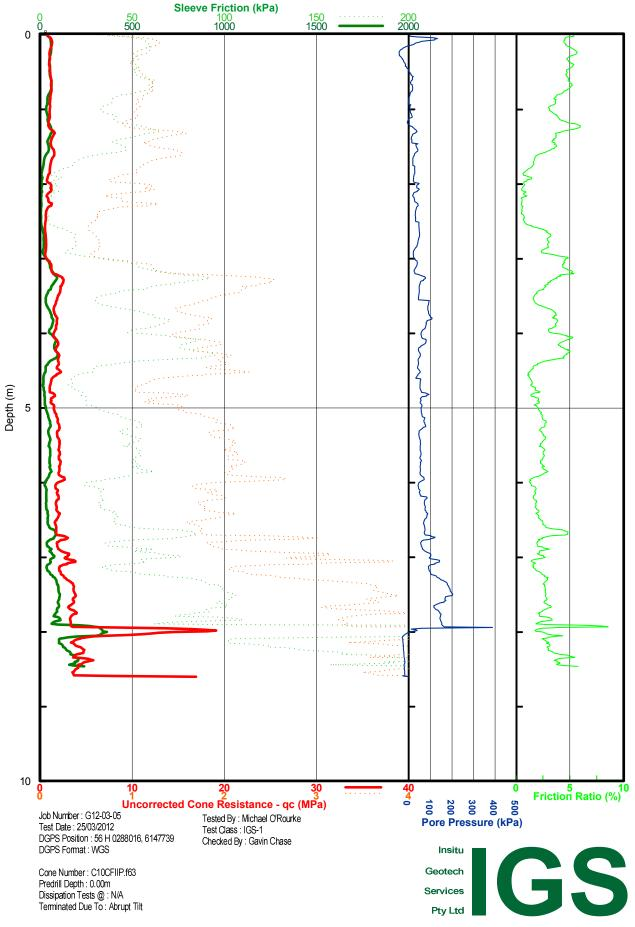
RMS

Berry Bypass

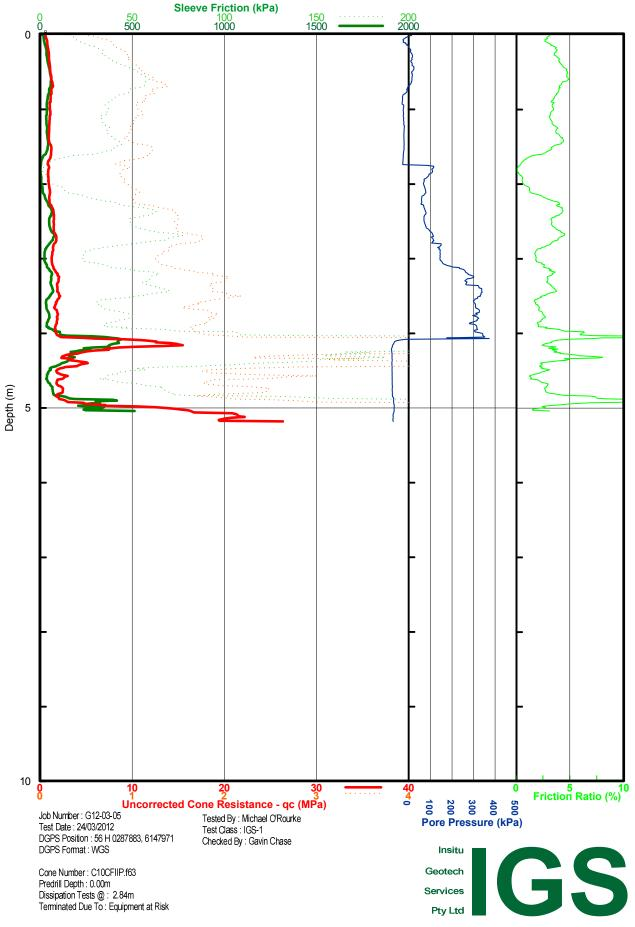




RMS Berry Bypass Berry, NSW



RMS Berry Bypass Berry, NSW



RMS Berry Bypass Berry, NSW

