Transport for NSW

Ticketing Quarterly Operations Dashboard – Q2

April - June 2023





transport.nsw.gov.au

Acknowledgement of Country

Transport for NSW acknowledges the traditional custodians of the land on which we work and live.

We pay our respects to Elders past and present and celebrate the diversity of Aboriginal people and their ongoing cultures and connections to the lands and waters of NSW.

Many of the transport routes we use today – from rail lines, to roads, to water crossings – follow the traditional Songlines, trade routes and ceremonial paths in Country that our nation's First Peoples followed for tens of thousands of years.

Transport for NSW is committed to honouring Aboriginal peoples' cultural and spiritual connections to the lands, waters and seas and their rich contribution to society.

Table of Contents

1. Introduction	4
Glossary	4
2. Top up Percentage by Channel by Month	5
3. Default Fare % by Month	6
4. Adjustments by Contact Centre	7
5. Opal Cards ordered/issued by Channel	8
6. Active Cards	9
7. Law Enforcement Requests	10
8. Opal Reader Availability	11
9. Ticketing Payment Machine Availability	11
10. Negative Opal Card Balance	12
11. Opal Deposit Holdings	12

Document control

Authors	Director, Technology Operations, Customer Systems and Operations
Document number	Q2 2023
Division	Customer Strategy and Technology
Publish date	September 2023



1. Introduction

This report is a representation of Operational related information across different segments of the Opal environment.

The data herein this report has been selected, collated and submitted for publishing based on an assessment of commonly requested information on Opal usage.

This report represents data for April, May and June 2023.

Glossary

- **Autoload** A Top-up functionality which triggers an automatic load of a predefined value as nominated by a registered customer
- 130PAL / Contact Centre The Opal support centre
- **Retailer** An approved agent that can support provision of an Opal card or value
- **Default Fare** A fare incurred when a card has not registered a Tap On or Tap Off activity
- **Top Up Machine** A machine that provides a payment facility with the functionality to load value onto an Opal card
- Website Reference to Opal.com.au
- **Readers** A device in the Opal network that has the ability to "read" an Opal card value, and successfully validate or reject a Tap On or Tap Off. These may be located on approved Opal enabled Buses, or at Station, Ferry or Light Rail Locations within the Opal footprint.

2. Top up Percentage by Channel by Month

This graph represents the breakdown of channels that customers have utilised to top up value on their Opal Cards for the defined quarter.

A further explanation on each category is provided below.

Autoload – Customers that have utilised Autoload functionality to top up their Opal cards.

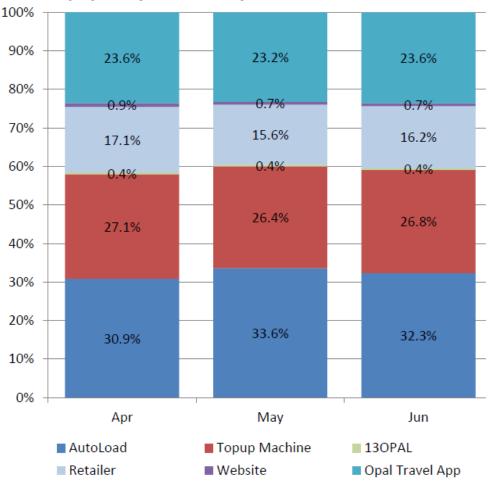
Retailer – Customers that have loaded value onto their Opal Card at a participating retailer.

Top Up Machine – Customers that have used a Top Up Machine located at a Station or Wharf to load value onto their Opal Card.

Website – Customers that have either used the mobile website or desktop site via Opal.com.au to perform a top up.

13OPAL – This includes customers that have been in contact with the 13OPAL contact centre to perform a top up. This also includes customers who have used the Interactive Voice Response system to perform a top up.

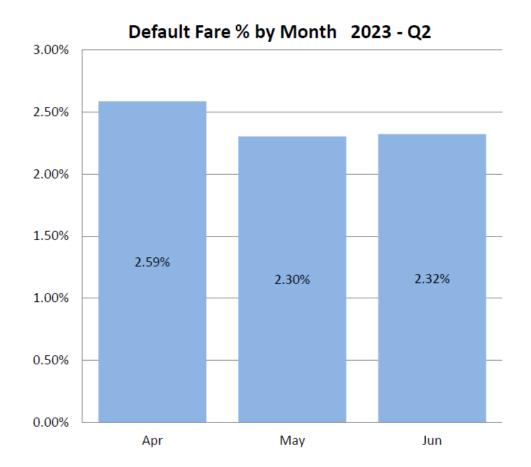
Opal Travel App – Customers that have used the Opal Travel App to load value onto their Opal Card.



Topup % by Channel by Month 2023 - Q2

3. Default Fare % by Month

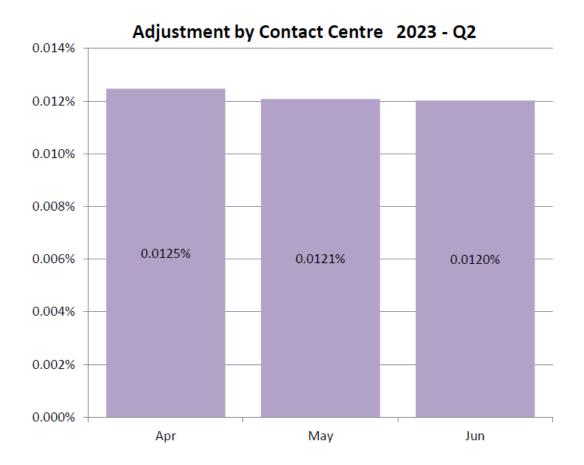
This graph represents the percentage allocation of Default Fares incurred by customers.



4. Adjustments by Contact Centre

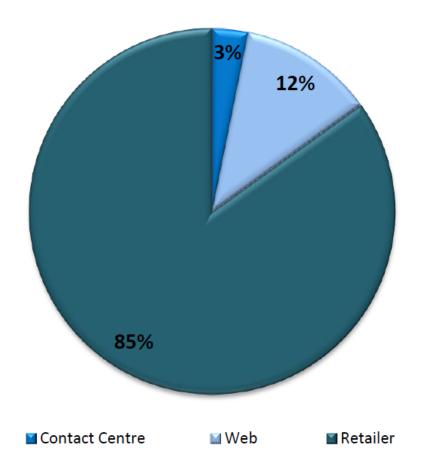
This graph represents the total number of Adjustments made by the 13OPAL contact centre as a percentage of Total Journey's. This graph does not represent the dollar figure of these adjustments, but the ratio of raw adjustments made.

Adjustments can be made in response to multiple reasons, ranging from customer error to devices unavailable due to power related issues at a station.

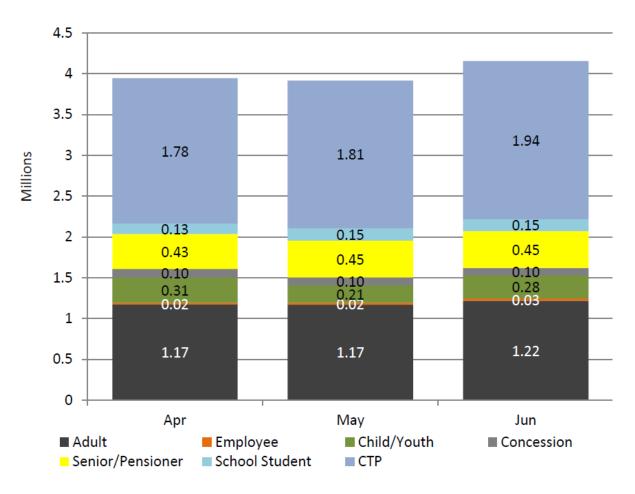


5. Opal Cards ordered/issued by Channel

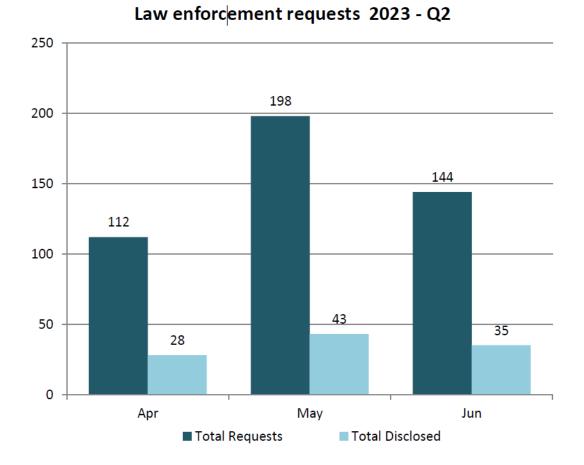
Opal cards ordered/issued by Channel 2023 - Q2



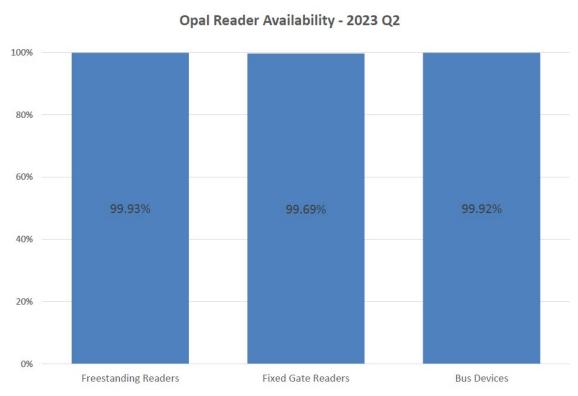
6. Active Cards



Active Cards 2023 - Q2

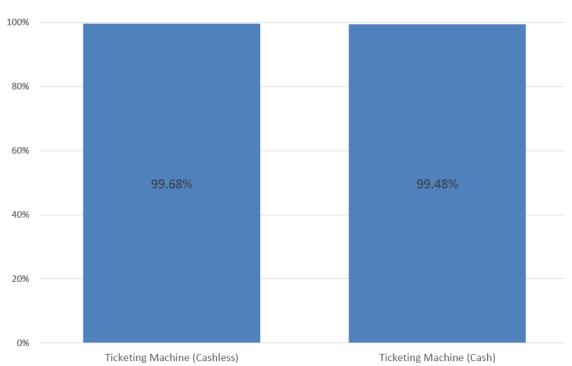


7. Law Enforcement Requests

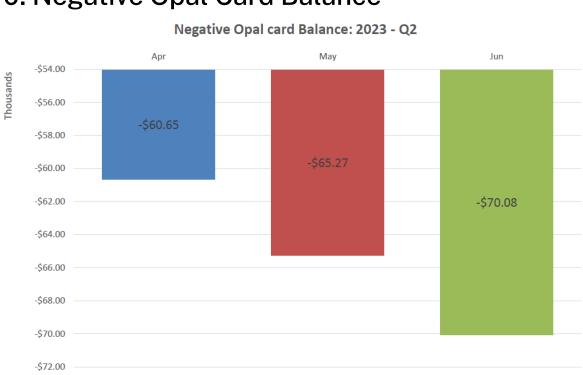


8. Opal Reader Availability

9. Ticketing Payment Machine Availability



Ticketing Payment Machine Availability - 2023 Q2



10. Negative Opal Card Balance

11. Opal Deposit Holdings





© Transport for NSW

Users are welcome to copy, reproduce and distribute the information contained in this report for non-commercial purposes only, provided acknowledgement is given to Transport for NSW as the source.

