





City transformation

Gehl

Henriette Vamberg, Partner & Managing Director

Gehl is an urban design consultancy

We work globally to improve conditions for health, equity and sustainability through urban strategy, masterplanning, mobility plans, landscape design and social science

Gehl's work is a combination of **Design** and **Sociology**




	3-4-	26900 7350		7.4	
	E'nu	240			15300
	-12	23950 5250			5200
		-		47350 14150	
16900 5550		- H		<u>61</u>	
	34800 12850	<u> </u>		8950 5250	38650 9800
	라다				
			30450 8700	m n B	
		9950			[] Al
	_		17550 2900		
		18300 10250	_		
73300		FUL		5	
24150				42nd St	




Streets often account for 80% of open space


















From road to urban park Copenhagen





Privately funded small scale public space

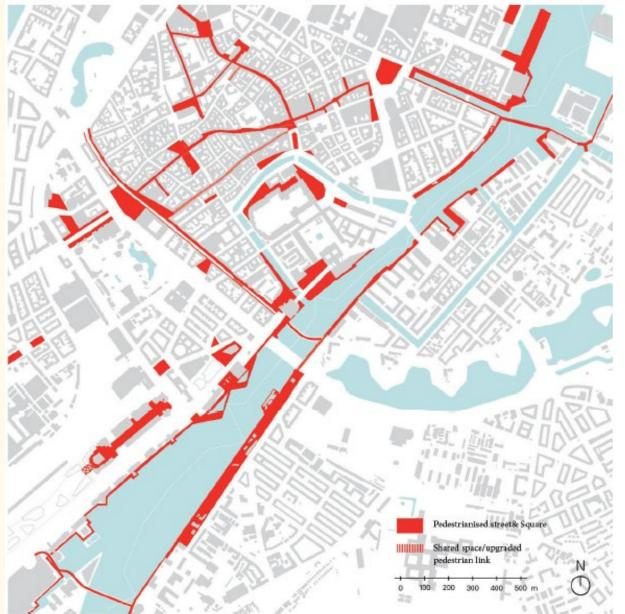






Changes in the public space network Copenhagen 1962 - now

Copenhagen - The City to the waterfront 1962 First steps Pedestrianising Strøget, 1962 anised streets ared space/upgrad



Pilot projects in the inner city during summer 2021







Elliott Street Auckland Before & After







Gehl – Making Cities for People

Client brief

Credits: Ludo Campbell-Reid, former Design Champion, Auckland Council

Ser

Client brief

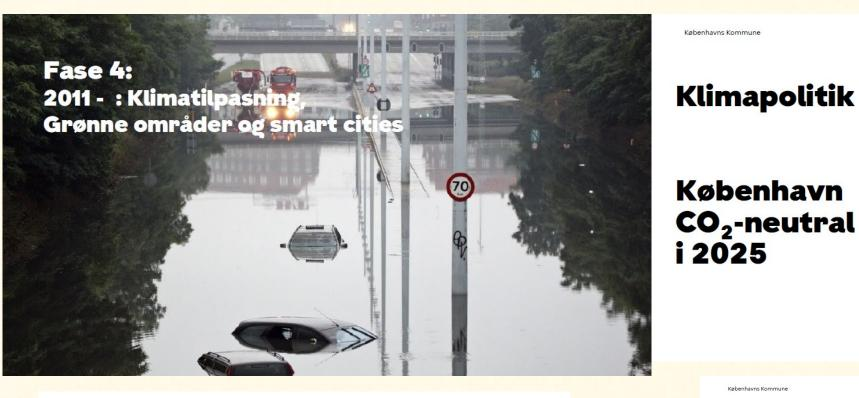
Client budget



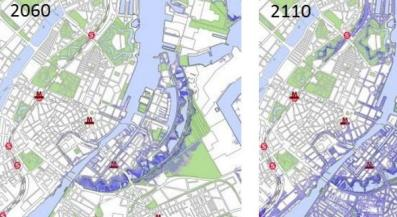
EXPECTATION MANAGEMENT

Credits: Ludo Campbell-Reid, former Design Champion, Auckland Council

Climate adaptation – target more than one agenda when spending the \$









FÆLLESSKAB KØBENHAVN

- LIV • KANT
- ANSVAR




Climate Quarter, Østerbro, CPH



"Østergro" – urban farming in collaboration with the local neighbourhood, CPH



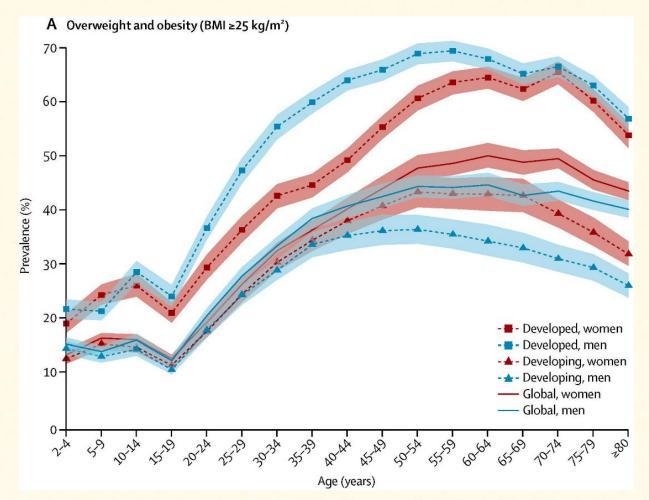




"Konditaget" – exercise roof, Lüders parking structure, CPH



Physical inactivity leads to 23 million annual deaths in Europe



In Europe:

30% of car journeys are less than 3 km,

50% of car journeys are less than 5 km.

WHO, 2017

Copenhagen rushhour – busiest location has 40,000+ cyclists /day



Why do copenhageners cycle ?

61% Easy, fast & convenient
19% Exercise
6% Saving money
1% Climate action

* Copenhagen Bicycle Account



Gehl – Making Cities for People

70% continue to bicycle in the winter



The majority ensures that their kids are capable of bicycling to school at the age of 6



Gehl — Making Cities for People



"Adults who bicycle to work or who use a bicycle regularly have a

30 % lower mortality

Than others who lead a similar lifestyle"

TM 34712

ICAO DENS DETEC

Total health effect: 60 cents per km x 1.3 mio. km 780,000 euro per year

HIGHER SPENDS





Source: Raje and Saffrey, 2016

People who walk and cycle take more trips to the high street over the course of a month

Source:, TfL 2014



Over a month, people who walk to the high street spend up to

40% 50 more 50 than people who drive to the high street

Source: TfL, 2013

62% of copenhageners bicycle to work and to their education

af københavnerne cykler til arbejde og uddannelse

Det nyeste cykelregnskab fra Københavns Kommune viser, at 62 procent af københavnerne foretrækker cyklen til arbejde eller uddannelse. Det er ny rekord. I Københavns Kommune bliver der i gennemsnit cyklet mere end I,3 millioner kliometer på en hverdag.

T BEDRE KØBENHAVN bernhams kommer arbeigder lebande for at be vakat i heneditaten og oget inviknites kolochammer. der i arbeidet for et bedre Keltenhans

"in front of this shop 8,200 pedestrians and 12,600 cyclists pass on a daily basis"

Her kommer 8.200 fodgængere og 12.600 cyklister forbi i dagtimerne hver dag...*

EGESKOV DAVIDSEN

Streets full of people – not vehicles



And beautiful places for people



Gehl — Making Cities for

- and how Copenhagen used to be ...



Gehl — Making Cities for People

It's not just about a pretty street ...

We can **improve public health** add to **biodiversity** and **climate action** and provide better conditions for **social inclusion**

as well as benefitting the **economy**

